KHS

November 2023

K+S Aktiengesellschaft Capital Markets Conferences

Dr. Burkhard Lohr CEO

Julia Bock, CFA Head of IR Dr. Christian H. Meyer CFO

Nathalie Frost Senior IR Manager Esther Beuermann, MBA Senior IR Manager



Q3/2023 Results

CFO

Dr. Burkhard Lohr

November 14, 2023

Dr. Christian H. Meyer

Disclaimer

No reliance may be placed for any purpose whatsoever on the information or opinions contained in the Presentation or on its completeness, accuracy of fairness. No representation or warranty, express or implied, is made or given by or on behalf of the Company or any of its respective directors, officers, employees, agents or advisers as to the accuracy, completeness or fairness of the information or opinions contained in the Presentation and no responsibility or liability is accepted by any of them for any such information or opinions. In particular, no representation or warranty, express or implied, is given as to the achievement or reasonableness of, and no reliance should be placed on any projections, targets, ambitions, estimates or forecasts contained in this Presentation and nothing in this Presentation is or should be relied on as a promise or representation as to the future.

This Presentation contains facts and forecasts that relate to the future development of the K+S Group and its companies. The forecasts are estimates that we have made on the basis of all the information available to us at this moment in time. Should the assumptions underlying these forecasts prove not to be correct or should certain risks – such as those referred to in the Annual Report – materialize, actual developments and events may deviate from current expectations. Given these risks, uncertainties and other factors, recipients of this document are cautioned not to place undue reliance on these forecasts.

This Presentation is subject to change. In particular, certain financial results presented herein are unaudited, and may still be undergoing review by the Company's accountants. The Company may not notify you of changes and disclaims any obligation to update or revise any statements, in particular forward-looking statements, to reflect future events or developments, save for the making of such disclosures as are required by the provisions of statue. Thus statements contained in this Presentation should not be unduly relied upon and past events or performance should not be taken as a guarantee or indication of future events or performance.

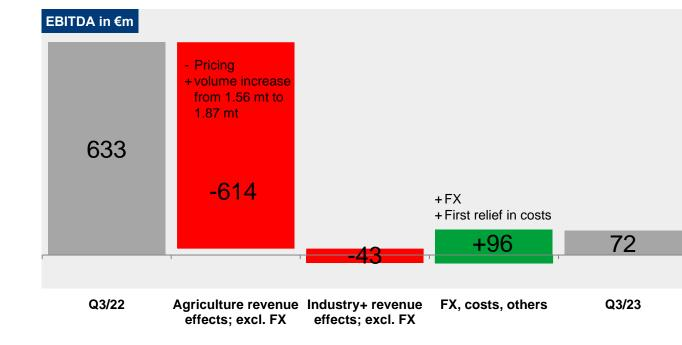
This Presentation has been prepared for information purposes only. It does not constitute an offer, an invitation or a recommendation to purchase or sell securities issued by K+S Aktiengesellschaft or any company of the K+S Group in any jurisdiction.

KAS

Q3/23 EBITDA decreased after record 2022

Highlights

- Q3/23 EBITDA at €72m (Q3/22: €633m); not yet reflecting price increases, mainly in Brazil, after finally having seen turning point at the end of Q2
- Agriculture sales volume up at 1.87 mt (Q3/22: 1.56 mt)
- Q2/23 adj. FCF at €55m (Q3/22: €580m)



Financials

€ million	Q3/2022	Q3/2023	%
Revenues	1,470	881	-40
t/o Agriculture	1,163	<mark>62</mark> 1	-47
t/o Industry+	307	260	-15
EBITDA	633	72	-89
Scheduled D&A	111	115	+4
Adj. net profit	379	-24	-
Adj. EPS (€)	1.98	-0.13	_
ROCE (LTM; %)	30	8	-
Operating cash flow	656	174	-74
Adj. FCF	580	55	-91
Capex	115	149	+29

ASP development in Agriculture customer segment

		2021	Q1/22	Q2/22	Q3/22	Q4/22	2022	Q1/23	Q2/23	Q3/23
Revenues	€ million	2,272.1	944.1	1,244.2	1,162.8	1,114.6	4,465.6	820.4	557.0	620.7
Europe	€ million	950.9	349.9	543.0	372.0	406.8	1,671.6	340.1	231.9	300.1
Overseas	USD million	1,562.5	666.5	746.5	796.3	722.3	2,931.6	515.3	353.9	349.0
Potassium chloride	€ million	1,349.3	625.3	849.2	779.5	722.5	2,976.5	504.6	348.0	382.5
Fertilizer specialties	€ million	922.8	318.8	395.0	383.3	392.1	1,489.2	315.8	208.9	238.2
Sales volumes	million tonnes eff.	7.62	1.79	1.87	1.56	1.89	7.11	1.73	1.67	1.87
Europe	million tonnes eff.	3.23	0.76	0.84	0.55	0.66	2.81	0.62	0.59	0.86
Overseas	million tonnes eff.	4.39	1.03	1.03	1.01	1.23	4.30	1.11	1.08	1.01
Potassium chloride	million tonnes eff.	4.69	1.11	1.18	0.95	1.20	4.44	1.10	1.11	1.19
Fertilizer specialties	million tonnes eff.	2.94	0.69	0.69	0.61	0.68	2.67	0.63	0.56	0.68
Average price	€/tonne eff.	298.0	527.0	663.9	744.5	592.2	628.1	474.2	333.5	331.4
Europe	€/tonne eff.	294.4	462.1	640.7	675.9	617.7	594.1	548.3	390.5	349.2
Overseas	USD/tonne eff.	356.0	644.3	727.2	787.3	585.6	682.4	464.2	328.9	344.3
Potassium chloride	€/tonne eff.	287.9	565.3	718.9	822.7	602.1	670.4	458.7	313.5	321.3
Fertilizer specialties	€/tonne eff.	314.2	465.0	570.2	623.9	576.6	557.8	504.0	373.0	348.9

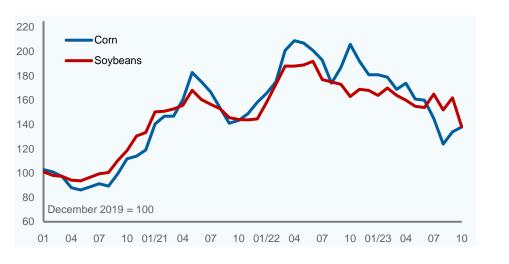
Outlook



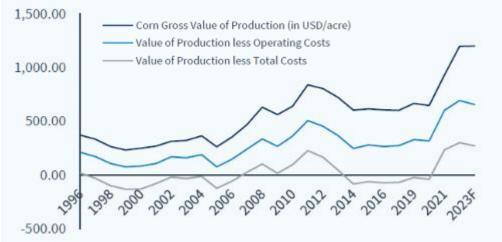
Continued positive environment

Farmer profitability at historically high level

Price development of agricultural commodities since 01/2020



US corn farmer profitability in USD/acre since 01/1996

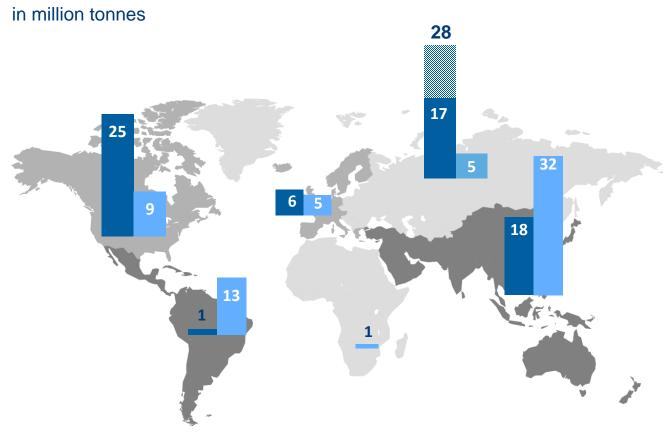


Source: Worldbank

Source: USDA, Kepler Cheuvreux

- Sharp increase in crop prices significantly exceeds higher input costs; leading to farmer profitability
- at all-time highs in some regions
- Potash costs only account for ~5% of total input costs

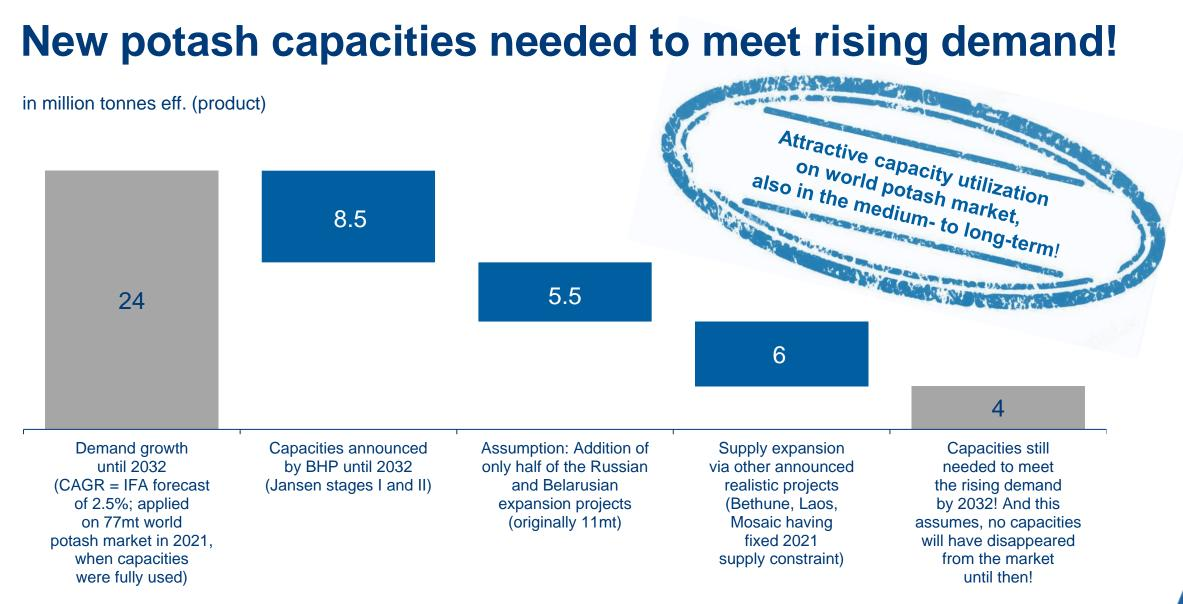
World potash production and sales volumes by region



- Even before limitation of Russian exports and sanctions against Belarus, the potash market was fully used at capacity limit.
- Until 2021, Russia's Uralkali and Belarus each accounted for approx. 16% of global potash production (28 mt in total). Most of the future capacity expansions (11 mt) would have come from these producers.
- 28% of global *wheat* exports come from Russia and Ukraine.

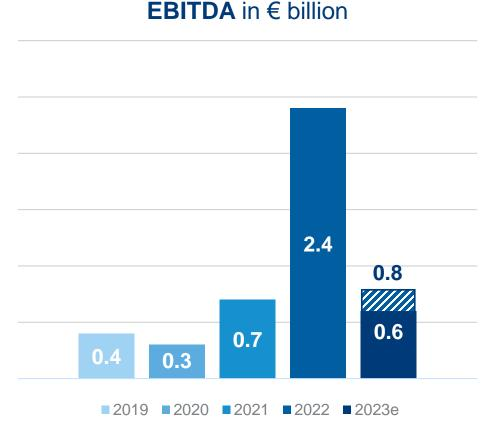
	2020	2021	2022 preliminary
World potash production	75.3 mt	77.9 mt	67.0 mt
World potash sales volume	77.3 mt	77.0 mt	64.7 mt

Sources: IFA 2022 preliminary, K+S **Basis:** Year 2022 – incl. Potassium sulfate and low-grade potash



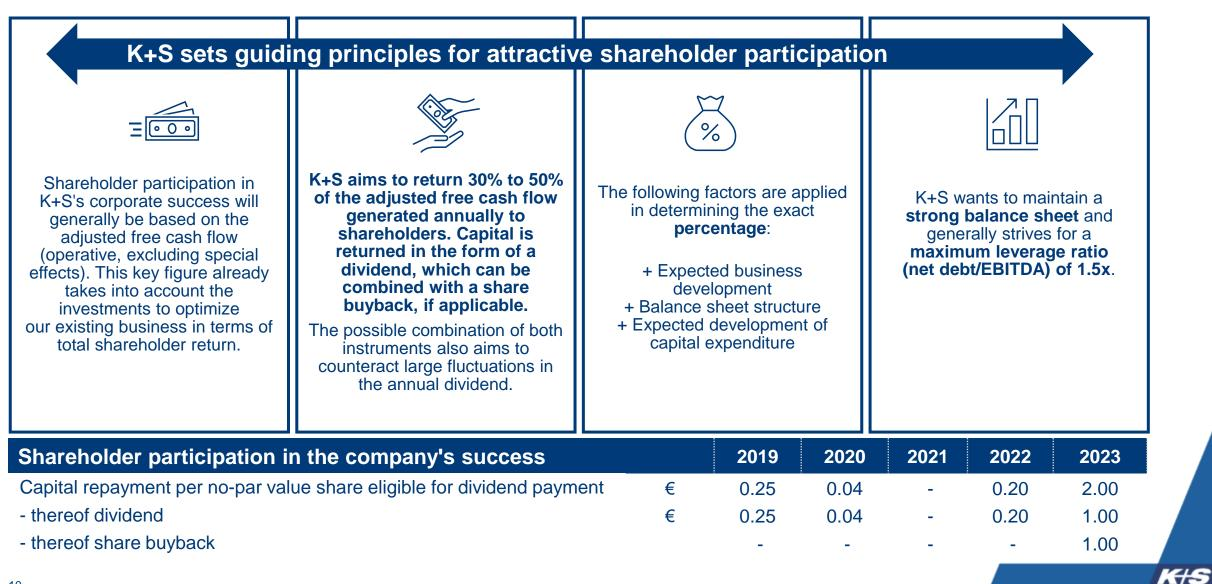
Source: IFA, K+S

2023 outlook confirmed!



- 2023 EBITDA still expected to range between
 €600 million and €800 million
- Adjusted free cash flow still expected to range between
 €300 million and €450 million, based on
 €550 million of capex
- Agriculture customer segment:
 - FY average price moderately to tangibly higher compared to Q3/23 incorporated in guidance (Q3/23: 331 €/t)
 - Sales volumes to range between 7 mt and 7.4 mt (2022: 7.1 mt)
- Cost increases of a double-digit million euro amount especially for energy, personnel, and materials; mainly inflation-related

New distribution policy



Housekeeping items / Financial calendar

Additional information on 2023 FY outlook – c	ontinuing operations	
 Tax rate: 30% Cash interest: ~ €-30m (2022: €-53m) 	 CapEx: €550m (2022: €404m) D&A: ~ €450m 	
Financial calendar		
Kepler Cheuvreux Global Agriculture Conference,	virtual – CEO	November 16, 2023
DZ Bank Conference, Frankfurt – CFO		November 21, 2023
Eigenkapitalforum, Frankfurt – IR		November 27, 2023
Bank of America European Materials Conference,	London – IR	November 28, 2023
Citi Basic Materials Conference, New York – IR		November 29, 2023
Berenberg European Conference 2023, Pennyhill	– CEO	December 7, 2023
Commerzbank/ODDO BHF German Investment S	eminar, New York – CEO	January 8-9, 2024
ODDO BHF Forum 2024, Lyon – IR		January 11, 2024
UniCredit/Kepler Cheuvreux German Corporate C	onference – CFO	January 16, 2024
Annual Report 2023		March 14, 2024

Investor Relations Contacts



Nathalie Frost Senior Investor Relations Manager Julia Bock, CFA Head of Investor Relations Esther Beuermann Senior Investor Relations Manager, ESG Expert

Phone: + 49 561 / 9301-1403 Fax: + 49 561 / 9301-2425 nathalie.frost@k-plus-s.com Phone: + 49 561 / 9301-1009 Fax: + 49 561 / 9301-2425 julia.bock@k-plus-s.com Phone: + 49 561 / 9301-1679 Fax: + 49 561 / 9301-2425 esther.beuermann@k-plus-s.com

K+S Aktiengesellschaft, Bertha-von-Suttner-Str. 7, 34131 Kassel (Germany)

- Email: investor-relations@k-plus-s.com
- Website: www.kpluss.com

- IR-Website: www.kpluss.com/ir
- Newsletter: www.kpluss.com/newsletter